

# **ISLA** WELL ONLY CHILLED INTEGRAL CABINET WELL ONLY FROZEN INTEGRAL CABINET WELL ONLY BI-TEMP INTEGRAL CABINET





Eye-catching design for multi-temperature purposes. Elegant, ergonomic, high visibility and environmentally friendly. You can switch operational temperature as you wish depending on seasonal purposes; chilled or frozen.



#### Benefits & Specifications:

- User-friendly
- Small footprint with compact design
- Easy access and ergonomic design
- Customized solutions for individual needs
- Fully configurable to different concepts
- Easily adaptable to seasonal needs
- Low operating costs
- Simplified maintenance
- Wide range of future refrigerant options

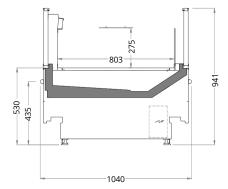
### Dimensions (mm):

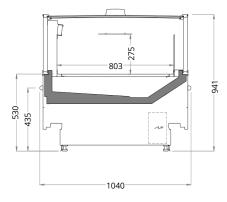
Height : 941 / 1000 (with Castors) Length : 1000 / 1500 Depth : 1040

## **TECHNICAL DATA**



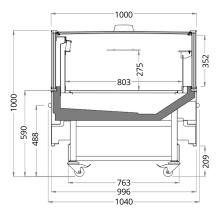
#### ISLA





ISLA with Glass Cover

ISLA with Glass Cover & Castors



| SYSTEM           | OPERATING TEMP. °C                                     | REFRIGERANT                        |
|------------------|--------------------------------------------------------|------------------------------------|
| PLUG-IN POSITIVE | -1 / +1<br>+2 / +4                                     |                                    |
| PLUG-IN NEGATIVE | -22 / -24<br>-20 / -22                                 | HC<br>HFC blend<br>HFC / HFO blend |
| Plug-in Bi-temp  | CHILLED<br>-1/+1 +2/+4<br>FROZEN<br>-22/-24<br>-20/-22 | ,                                  |



HC: R290 / R1270 • HFC: R407A / R407F / R404A • HFC / HFO: R448A / R449A / R452A

### WHERE QUALITY MEETS RELIABILITY



WWW.FROSTCOOLING.AE





FROST COOLING TRADING SALES: +971 58 553 8232 OFFICE: +971 58 520 5232 EMAIL: SALES@FROSTCOOLING.AE