



WELL ONLY CHILLED INTEGRAL CABINET
WELL ONLY FROZEN INTEGRAL CABINET
WELL ONLY BI-TEMP INTEGRAL CABINET





Eye-catching design for multi-temperature purposes. Elegant, ergonomic, high visibility and environmentally friendly. You can switch operational temperature as you wish depending on seasonal purposes; chilled or frozen.



Benefits & Specifications:

- User-friendly
- Small footprint with compact design
- Easy access and ergonomic design
- Customized solutions for individual needs
- Fully configurable to different concepts
- Easily adaptable to seasonal needs
- Low operating costs
- Simplified maintenance
- Wide range of future refrigerant options

Dimensions (mm):

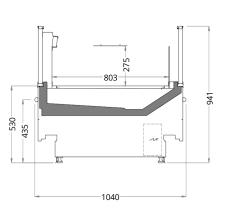
Height: 941 / 1000 (with Castors)

Length: 1000 / 1500 Depth: 1040

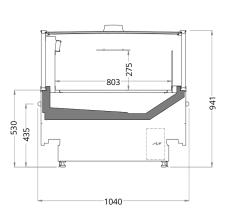


TECHNICAL DATA

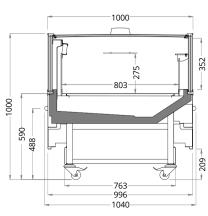
ISLA



ISLA with Glass Cover



ISLA with Glass Cover & Castors



| SYSTEM | OPERATING TEMP. °C | REFRIGERANT |
|------------------|------------------------------|------------------------------------|
| PLUG-IN POSITIVE | -1 / +1 +2 / +4 | HC HFC blend HFC / HFO blend |
| PLUG-IN NEGATIVE | -22 / -24 -20 / -22 | |
| PLUG-IN BI-TEMP | CHILLED -1/+1 +2/+4 | |
| | FROZEN -22/-24 -20/-22 | |

Length mm | 1000 | 1500

HC: R290 / R1270 • HFC: R407A / R407F / R404A • HFC / HFO: R448A / R449A / R452A

WHERE QUALITY MEETS RELIABILITY







FROST COOLING TRADING SALES: +971 58 553 8232 OFFICE: +971 58 520 5232

EMAIL: SALES@FROSTCOOLING.AE